

2016 results

27th July 2016



Chairman's statement

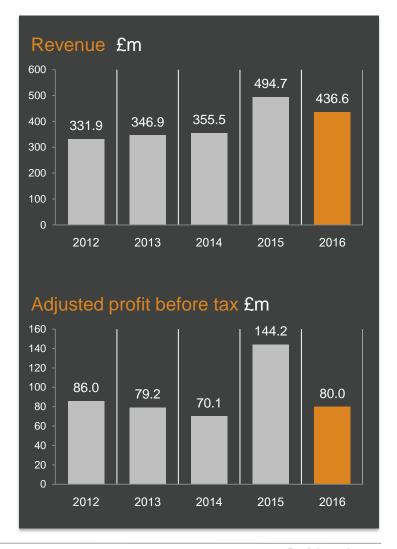


- Revenue of £436.6m, compared with £494.7m last year.
- Underlying growth of 6%, after excluding exceptional far East orders.
- Good growth in measurement automation, additive manufacturing and encoder products lines in our Metrology business.
- Growth in medical dental and neurological products lines in our Healthcare business.
- Capital expenditure of £53m, providing for future growth around the world.
- Headcount increase of 174, including 106 graduates and apprentices.
- Strong balance sheet, with cash of £37m at the end of the year, including £15m in the escrow account relating to security for the defined benefit pension scheme.
- Increased dividend of 48.0p (2015: 46.5p).



Financial highlights

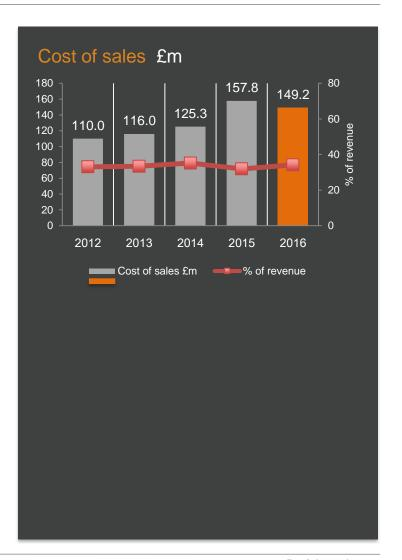
	2016 £m	2015 £m	Change %
Revenue	436.6	494.7	-12%
Operating profit	79.5	143.9	-45%
Profit before tax	80.0	144.2	-45%
Tax	11.4	22.9	-50%
Profit after tax	68.6	121.3	-43%
Earnings per share	94.9p	167.5p	-43%
Dividend per share	48.0p	46.5p	+3.2%





Income statement

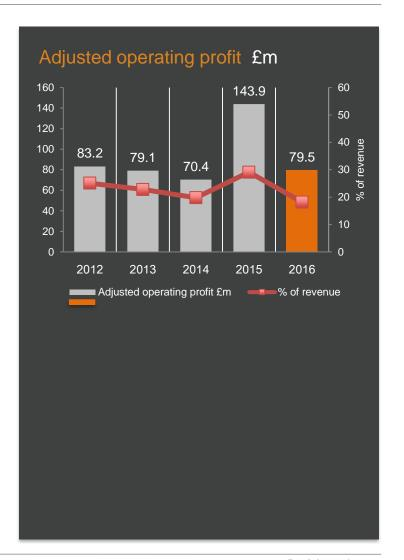
	2016		2015		
	£m	%	£m	%	Change
Revenue	436.6	100	494.7	100	-12%
110.01.00					
Cost of sales	(149.2)	34	(157.8)	32	-5%
Engineering (inc. R&D)	(69.1)	16	(63.3)	13	+9%
Gross profit	218.3	50	273.6	55	-20%
Distribution costs	(97.8)	22	(87.9)	18	+11%
Administrative costs	(41.0)	9	(41.8)	8	-2%
Operating profit	79.5	18	143.9	29	-45%
Financial expense (net)	(0.9)	-	(0.6)	-	
Profit from associates	1.4	-	0.9	-	
Profit before tax	80.0	18	144.2	29	-45%





Income statement – Operating profit

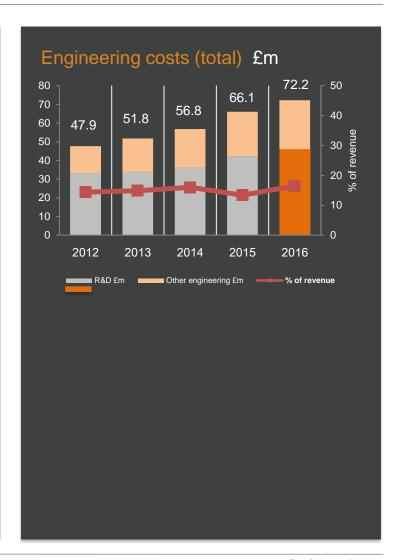
Operating profit - segmental			
	2016 £m	2015 £m	Change %
Metrology	85.9	150.7	-43%
Healthcare	(6.4)	(6.8)	-6%
Total operating profit	79.5	143.9	-45%





Income statement – Engineering costs

	2016 £m	2015 £m	Change %
Total spend	72.2	66.1	+9%
Less capitalised	3.1	2.8	+11%
Income statement	69.1	63.3	+9%
Total spend segmental	2016 £m	2015 £m	Change %
Metrology	60.1	55.0	+9%
Healthcare	9.0	8.3	+8%
	2016 £m	2015 £m	Change
New product spend	46.0	42.3	+9%

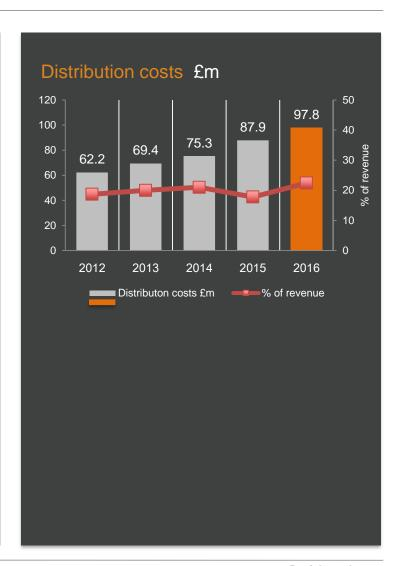




Income statement – Distribution costs

Distribution costs

- •Expansion of global marketing and distribution infrastructure to support new and existing products with the recruitment of 122 sales, marketing and application engineering employees.
- •Distribution costs up 11% from last year, 22% of revenue (2015: 18%).
- •New building near Chicago, to provide for expansion and relocation of Renishaw Inc. activities, will be completed in the autumn.
- •New sales and marketing subsidiaries set up in Denmark, Finland and Hungary.



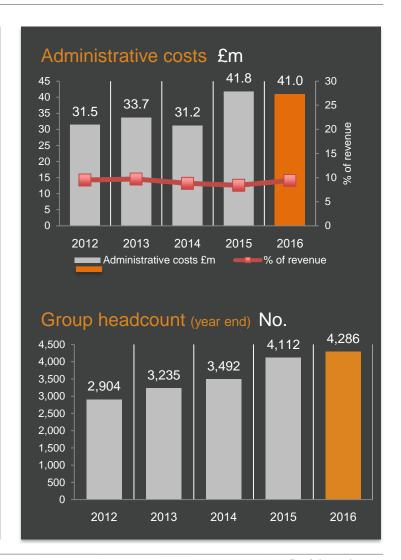


Income statement – Administrative costs and Group employees

Group headcount (at June)

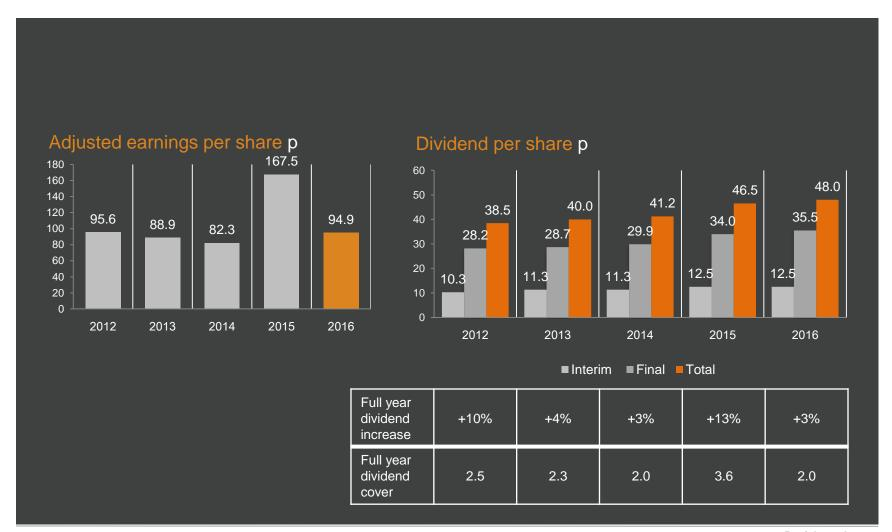
	2016 No.	2015 No.	Change No.
UK	2,782	2,725	+57
Overseas	1,504	1,387	+117
Total	4,286	4,112	+174

- •Continued growth in employees to support investment in new product development and expansion of marketing and support facilities.
- •Headcount up 174 from June 2015.
- •Increase in employees includes 42 apprentices and 64 graduates.
- Additionally we are sponsoring 43 students at UK universities mostly on engineering, science and software courses.





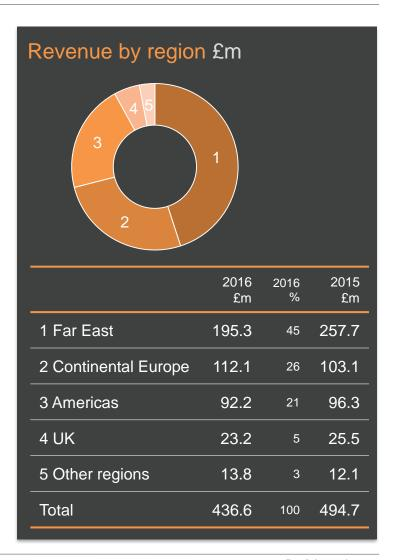
Adjusted earnings per share and Dividend per share





Group revenue analysis

	Change at actual fx %	Change at constant fx %
Far East	-24%	-26%
Europe	+9%	+9%
Americas	-4%	-6%
UK & Ireland	-9%	-9%
Total	-12%	-13%
Revenue by major c	ountries.	
Revenue by major c	ountries	
Nevenue by major c	2016 £m	
China	2016	2015 £m 119.6
	2016 £m	£m
China	2016 £m 107.6	£m 119.6 82.3
China USA	2016 £m 107.6 80.0	£m 119.6

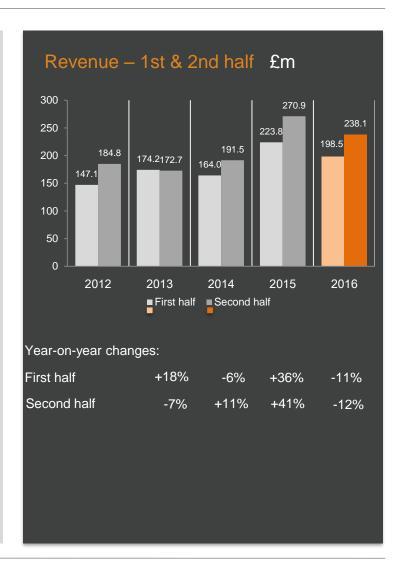




Group revenue analysis

Revenue			
	2016 £m	2015 £m	Change %
Metrology	408.2	467.0	-13%
Healthcare	28.4	27.7	+3%
Total	436.6	494.7	-12%

•Revenue benefited by £6.9m when compared with previous year's exchange rates.





Group revenue analysis - Metrology

Revenue			
	2016	2015	Change
	£m	£m	%
Metrology	408.2	467.0	-13%
Changes in geogra	phic area		
			Change %
Far East			-25%
Europe			+7%
Americas			-2%
UK & Ireland			-11%
Results			
		2016	2015
		£m	£m
Operating profit		85.9	150.7





Metrology highlights

- •Good growth in measurement automation, additive manufacturing and encoder products lines.
- •Increased R&D investment to £60.1m (2015: £55.0m).
- •Introduction of a number of new products throughout our product lines.
- •Announcement of plans for a global network of solution centres for AM, including facilities in the UK, Europe, USA, Canada, India and China, of which four are now established and operating.
- •New subsidiaries have been established in Finland, Denmark and Hungary, to expand our marketing, sales, service and distribution infrastructure in Europe.







MODUS 2 has been designed with usability in mind. The innovative interface is simple for new users to learn, and faster to program too, resulting in unprecedented levels of productivity with or without a CAD model.



TONiC™ diagnostic kit - users of the TONiC encoder system with the most challenging set-up requirements are now supported by an optional PC software package for use in conjunction with a diagnostic hardware kit; particularly useful in situations where reliable visual assessment of the LED is difficult.



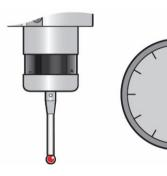
REVO Vision Probe (RVP) System - vision inspection system using REVO's infinite positioning and 5-axis motion capability. A solution for parts with large numbers of holes that can't be accurately measured with tactile probing or manual methods.

UCCsuite 5.0 – latest release of CMM motion control software with new functionality, including scan blending for improved efficiency in data collection.






AksIM™ true-absolute magnetic rotary encoder for embedded OEM motion control applications (launched by associate company RLS)



Inspection Plus with SupaTouch optimisation - an enhanced software package that automatically optimises probe measurement cycles on CNC machine tools to minimise cycle time and maximise productivity.



FixtureBuilder 3D-modelling software to create fixturing set-ups, and assist with documentation and off-line programming



Renishaw Set and Inspect - An onmachine app for interactive part setup, inspection and toolsetting using Renishaw probes. Complements the new range of touchscreen CNC controllers from major machine tool builders. Part of a developing family of on-machine apps.





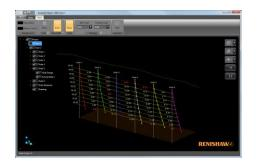
RenAM 500M - Metal additive manufacturing system designed specifically for the production of metal components on the factory floor. It features automated powder and waste handling systems that enable consistent process quality, reduce operator touch times and ensure high standards of system safety. In-house designed optical system and control platform.



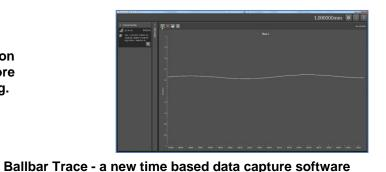
AM400 - Flexible metal additive manufacturing system - a development of the AM250 platform with improved control software, revised gas flow and window protection system, and a new 400 W optical system.

QuantAM - Build preparation software for preparing CAD models for production, using Renishaw additive manufacturing systems.






Boretrak® Viewer is the new software for use with Renishaw's Cabled Boretrak and Rodded Boretrak deviation measurement system for safer and more efficiently planned drilling and blasting.



MERLIN

Merlin - a marine laser scanner developed specifically for costeffective offshore and inland waterway surveying.

Linear diagonal measurement kit - Laser diagonal tests performed with a XL-80 laser interferometer system can be used to measure diagonal positioning and reversal errors in accordance with B5.54 and ISO 230-6 standards. The new kit is quick and easy to set-up, is easy to align and allows fast data analysis to international standards.



package for the QC20-W ballbar. It is free of charge to

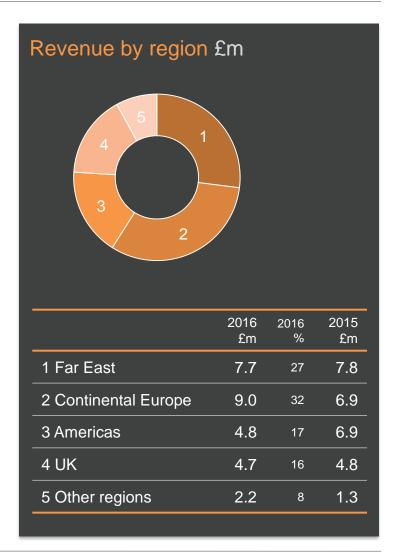
and also reduces test setup time for the system.

existing QC20-W users and opens up many new applications, including static monitoring and data capture for ISO 10791-6,



Group revenue analysis - Healthcare

Revenue			
	2016 £m	2015 £m	Change %
Healthcare	28.4	27.7	+3%
Changes in geograph	hic area		
			Change %
Far East			-1%
Europe			+30%
Americas			-30%
UK & Ireland			-2%
Results			
		2016 £m	2015 £m
Operating loss		(6.4)	(6.8)






Healthcare highlights

- Good growth in medical dental and neurological products lines.
- Second neuromate® robot installation in Spain.
- Neuromate robot and neuroinspire[™] software installations at Great Ormond Street Hospital, London, King's College Hospital, London, University Hospital of Wales, Cardiff and Alder Hey Children's Hospital, Liverpool.
- We are seeing increasing demand for consumable products stemming from our higher installed robot base.
- Neuroinspire surgical planning software has been approved for sale in Australia.
- Launch of first product from Renishaw Diagnostics the CE-marked RenDx Multiplex Assay System together with its first assay, Fungiplex, a multiplex diagnostic test for the detection of *Candida* and *Aspergillus* fungal infections.
- Renishaw wins Best CAD/CAM Company Award at Dental Laboratories Association Trade Awards.
- Renishaw received a CS Industry Award 2016, organised by Compound Semiconductor magazine in the Metrology category, for its inVia Raman microscope.



Neuromate stereotactic robot.



RenDx Multiplex Assay System.



DLA award.




CS award.

Renishaw plc



New product releases / Healthcare



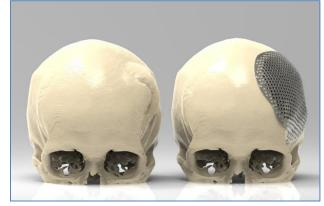


The inVia Qontor, our most advanced Raman microscope, sees the addition of Renishaw's latest innovation, LiveTrack™ focus tracking technology, which enables users to analyse samples with uneven, curved or rough surfaces.

Renishaw is developing solutions for medical and dental additive manufacturing customers, helping to significantly reduce their product's time to market. We work with clinicians and academics to offer metal 3D printed implants direct to hospitals.



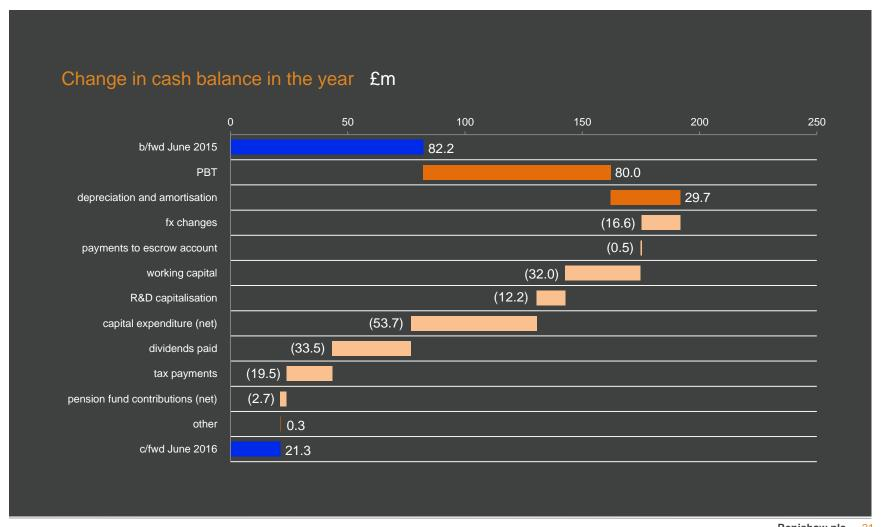
LaserRPD™ - Metal 3D printed partial dentures.



LaserImplants™ - 3D printed metal craniomaxillofacial implants: used as part of treatment for trauma or disease as well as being used in neurological surgery as part of a total Renishaw solution.



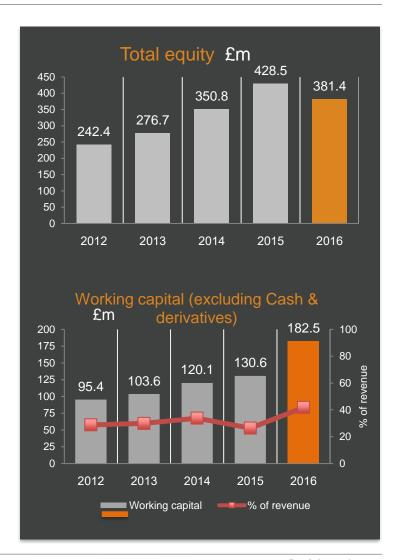
Cash flow





Balance sheet

£m	June 2016	June 2015	Change %
Property, plant & equipment	213.9	169.6	+26%
Intangible assets & investments	66.9	61.2	+9%
Deferred tax assets	41.0	19.5	+110%
Derivatives	-	10.5	-100%
Total non-current assets	321.9	260.8	+23%
Inventory	95.0	77.7	+22%
Debtors	135.1	130.0	+4%
Pension fund cash escrow	15.3	14.7	+4%
Cash	21.3	82.2	-74%
Creditors (current)	(66.6)	(63.0)	+6%
Net current assets	200.0	241.6	-17%
Deferred tax liability	(22.0)	(22.0)	
Pension fund deficit	(67.8)	(48.1)	+41%
Other payables	(50.7)	(3.8)	
Net assets, equal to Total equity	381.4	428.5	-11%

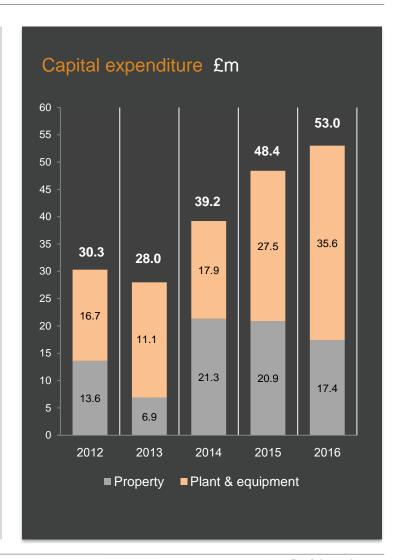




Capital expenditure

	2016 £m	2015 £m
Capital expenditure	53.0	48.4

- Property
 - Completion of refurbishment of second half of manufacturing facility at Miskin, South Wales.
 - Planning consent obtained for Miskin development.
 - Near-completion of build of new USA facility, close to Chicago.
- •Plant & equipment
 - Expansion of production facilities and IT infrastructure.





Capital expenditure - property



Renishaw plc, Miskin.

Renishaw Inc., Chicago architect's impression





Board of directors

- Retirement of Ben Taylor at the end of July 2016.
- Appointment of Will Lee, a member of the Executive Board, as Director of Group Sales and Marketing, taking over Ben's responsibilities in this area, and appointed to Renishaw plc board with effect from 1st August 2016.
- Allen Roberts has taken over responsibility for HR, Quality, Corporate Social Responsibility and Financial PR, formerly with Ben.
- Appointment of Kath Durrant, non-executive director, as Chair of the Remuneration committee, in place of Sir David Grant, who remains the senior independent director.
- Knighthood for Sir David Grant in the Queen's Birthday Honours 2016 for his wideranging contribution to engineering, technology and education.



Outlook

The Group continues to invest in the development of new products and applications, along with targeted investment in production, and sales and marketing facilities around the world. Despite current uncertainty surrounding Brexit and significant fluctuations in currency exchange rates, your directors remain confident in the long-term prospects for the Group and currently anticipate growth in both revenue and profits over the next financial year.

Renishaw plc

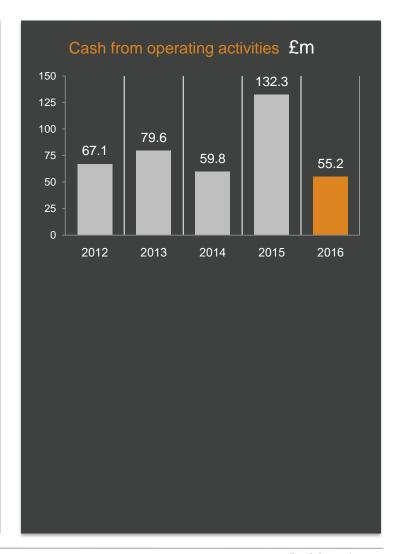


Questions?



Cash flow from operating activities

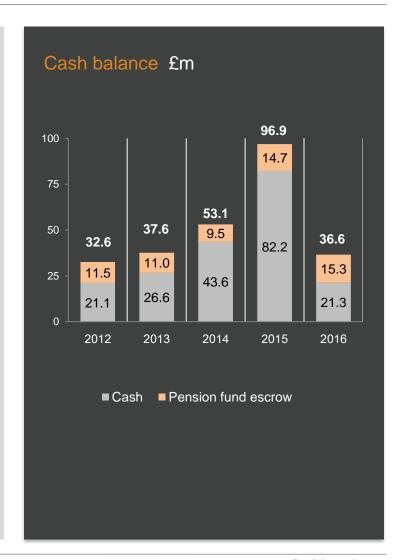
	2016 £m	2015 £m
Adjusted profit before tax	80.0	144.2
Depreciation and amortisation	29.9	28.0
Financial income and expenses	0.9	0.6
Share of profits from associates	(1.4)	(0.9)
Increase in inventory	(17.3)	(14.7)
Increase in debtors	(3.0)	(21.7)
(Decrease/increase in creditors	(11.7)	15.6
Total movement in working capital	(32.0)	(20.8)
DB pension contributions	(2.7)	(2.4)
Income taxes paid	(19.5)	(16.4)
Cash from operating activities	55.2	132.3





Cash flow

	2016 £m	2015 £m
Cash from operating activities	55.2	132.3
Interest received less paid	0.6	0.9
Dividends paid less received	(33.5)	(30.7)
Fixed assets purchased (net)	(52.3)	(46.0)
Intangible assets & investments	(1.6)	(1.7)
Development costs capitalised	(12.2)	(13.0)
Net movement in escrow account	(0.5)	(5.2)
Net cash flow	(44.3)	36.6
Cash at start of year	82.2	43.6
Effect of exchange rate changes	(16.6)	2.0
Cash at end of year	21.3	82.2





Disclaimer

This document contains statements about Renishaw plc that are or may be forward-looking statements.

These forward-looking statements are not guarantees of future performance. They have not been reviewed by the auditors of Renishaw plc. They involve known and unknown risks, uncertainties and other factors which may cause the actual results, performance or achievements of any such person to be materially different from any results, performance or achievements expressed or implied by such statements. They are based on numerous assumptions regarding the present and future business strategies of such persons and the environment in which each will operate in the future. All subsequent oral or written forward-looking statements attributable to Renishaw plc or any of its shareholders or any persons acting on its behalf are expressly qualified in their entirety by the cautionary statement above. All forward-looking statements included in this document speak only as of the date they were made and are based on information then available to Renishaw plc. Investors should not place undue reliance on such forward-looking statements, and Renishaw plc does not undertake any obligation to update publicly or revise any forward-looking statements.

No representation or warranty, express or implied, is given regarding the accuracy of the information or opinions contained in this document and no liability is accepted by Renishaw plc or any of its directors, members, officers, employees, agents or advisers for any such information or opinions.

This information is being supplied to you for information purposes only and not for any other purpose. This document and the information contained in it does not constitute or form any part of an offer of, or invitation or inducement to apply for, securities.

The distribution of this document in jurisdictions other than the United Kingdom may be restricted by law and persons into whose possession this document comes should inform themselves about, and observe any such restrictions. Any failure to comply with these restrictions may constitute a violation of laws of any such other jurisdiction.